

B-188 Series External Power Monitor, 115 VAC, 400 Hz

Product Facts

- SPST
- **■** Gasket Sealed
- Over/under frequency protection
- Over/under voltage protection
- **■** Dust tight



Performance Data

Electrical Characteristics Contact Arrangement — SPST Rated Operating Voltage — 115 VAC/28 Vdc, 3 phase, 400 Hz Resistive Rating — 3 Amps

General Characteristics Operating Temperature Range — -54°C to +71°C

Dielectric Strength -

Leakage current will not exceed .001 Amps when unit is subjected to test of Para. 4.6.2 of MIL-E-24021A

Altitude — 0-40,000 ft Weight, Max. — .75 lb Sinusoidal Vibration — 5-15.5 CPS ±0.13 G, 15.5-54 CPS 0.01 inch DA, 54-500 CPS ± 1.5 G

Shock, Max. — 10 G 30 \pm 1 ms

Operation — Contacts will remain as shown (off condition) until input power is anywhere within the "on" zone. Contacts will revert to off condition whenever input voltage and/or frequency is above the high side or below the low side "off". Limits for time intervals exceeding the transient period.

Limits -

"On" zone ---

"On" zone voltage limits 100 to 120 volts rms all phases "On" zone frequency limits 380 to 420 CPS

"Off" limits -

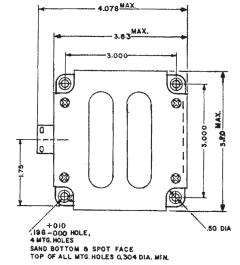
High side voltage "off" limits — 131 ± 5 volts 3 Ø (highest of 3Ø) High side frequency "off" limits — 425 ± 5 CPS

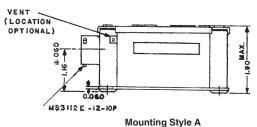
Low side frequency "off" limits — 375 ± 5 CPS

Voltage Transient Limits — High Side — above limit 2 but below limit 1 of Fig. 2 MIL-STD-704, 3Ø (highest of 3Ø) Low Side — below limit 3 Fig. 2 MIL-STD-704

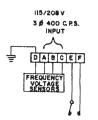
Over and Under frequency time delay 3 ± 1 sec.

Output rating SPST 3 AMP Ind. 28 V DC/115 V 400 CPS





Circuit Configurations (Consult factory for other available circuit configurations)



Circuit Configuration 1

For factory-direct application assistance, phone 419-521-9500 or fax 419-526-2749.

HARTMAN	Construction	Mounting	Coil	Circuit	TE
Part Number	Type	Style	Type	Config.	Part Number
B-188MA-1	Gasket/Vented	Α	N/A	1	1616114-7

www.te.com